SKKD 46



SEMIPACK[®] 1

Rectifier Diode Modules

SKKD 46

Features


- Heat transfer through aluminium oxide ceramic isolated metal baseplate
- Hard soldered joints for high reliability
- UL recognized, file no. E 63 532

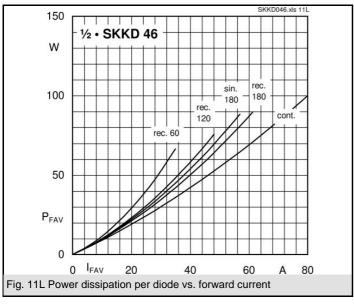
Typical Applications

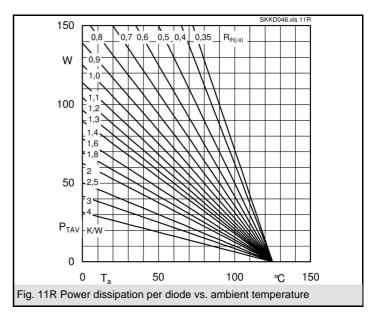
- Non-controllable rectifiers for AC/AC converters
- Line rectifiers for transistorized AC motor controllers
- Field supply for DC motors

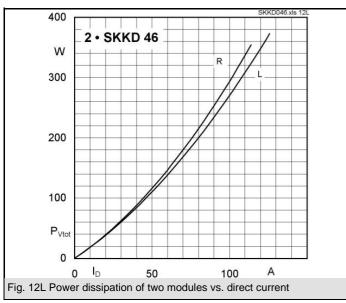
V_{RSM}	V_{RRM}	I _{FRMS} = 90 A (maximum value for continuous operation)		
V	V	I _{FAV} = 45 A (sin. 180; T _c = 86 °C)		
500	400	SKKD 46/04		
700	600	SKKD 46/06		
900	800	SKKD 46/08		
1300	1200	SKKD 46/12		
1500	1400	SKKD 46/14		
1700	1600	SKKD 46/16		
1900	1800	SKKD 46/18		

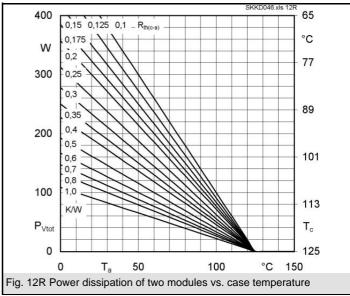
Symbol	Conditions	Values	Units
I _{FAV}	sin. 180; T _c = 85 (100) °C	47 (33)	Α
I _D	P3/120; T _a = 45 °C; B2 / B6	50 / 60	Α
	P3/180F; T _a = 35 °C; B2 / B6	95 / 120	А
I _{FSM}	T _{vi} = 25 °C; 10 ms	700	Α
	T _{vi} = 125 °C; 10 ms	600	Α
i²t	T _{vi} = 25 °C; 8,3 10 ms	2450	A²s
	T _{vj} = 125 °C; 8,3 10 ms	1800	A²s
V _F	T _{vi} = 25 °C; I _F = 250 A	max. 1,95	V
$V_{(TO)}$	T _{vi} = 125 °C	max. 0,85	V
r _T	T _{vj} = 125 °C	max. 5	mΩ
I_{RD}	$T_{vj} = 125 ^{\circ}\text{C}; V_{RD} = V_{RRM}$	max. 3	mA
R _{th(j-c)}	per diode / per module	0,6 / 0,3	K/W
R _{th(c-s)}	per diode / per module	0,2 / 0,1	K/W
T _{vj}		- 40 + 125	°C
T _{stg}		- 40 + 125	°C
V _{isol}	a. c. 50 Hz; r.m.s.; 1 s / 1 min.	3600 / 3000	V~
M _s	to heatsink	5 ± 15 %	Nm
Mt	to terminals	3 ± 15 %	Nm
a		5 * 9,81	m/s²
m	approx.	95	g
Case		A 10	

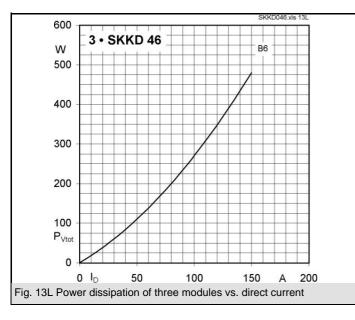


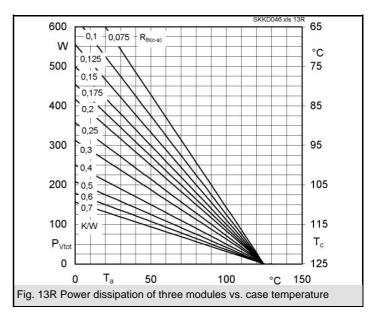




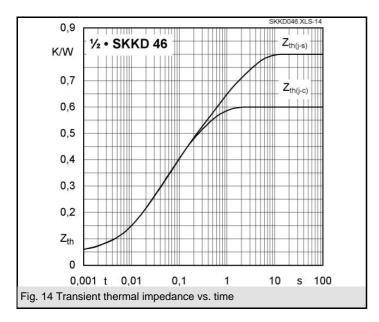


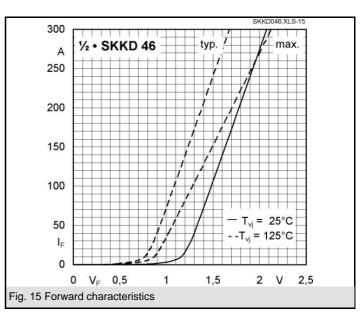


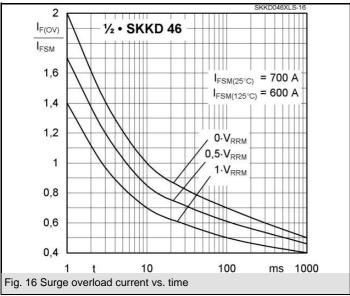


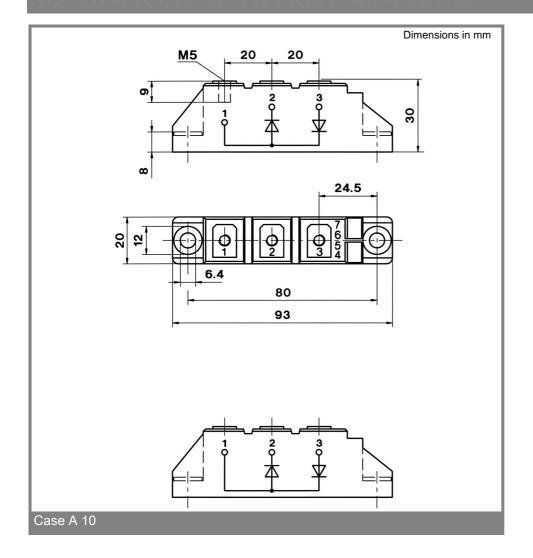


SKKD 46









This technical information specifies semiconductor devices but promises no characteristics. No warranty or guarantee expressed or implied is made regarding delivery, performance or suitability.